

PITTSVILLE SCHOOL DISTRICT

BOARD WORKSHOP LONG-RANGE FACILITIES PLANNING October 24, 2019

AGENDA Board Workshop | October 24, 2019

BOARD WORKSHOP AGENDA

- Introductions
- Mission, Expectations & Goals
- Long-Range Facilities Planning Timeline
- Listening Sessions, Survey Data & Community Feedback
- Project Review & Refinement
- Next Steps

Expecting excellence and integrity from all, developing innovative students, strengthened through community partnerships with parents and community



PITTSVILLE SCHOOL DISTRICT LONG-RANGE FACILITIES PLANNING TIMELINE

OCTOBER NOVEMBER DECEMBER JANUARY FEBRUARY MARCH APRIL

Communications & Community Outreach

Survey Results (10.14.19)

Board Workshop (10.24.19)

- Review Data
- Refine Scope
- Consider Preliminary
 Cost & Tax Impact
- Establish Key Milestones
- Discuss Preliminary Communications

Update Board (11.11.20)

- Data Requests
- Finalize Project Scope
 & Cost

Develop Communications & Community Outreach Plan

Contact Bond Counsel

Update Board (12.9.19)

Bond Counsel

- Confirm Schedule
- Ballot Resolution Language

Finalize Communications & Community Outreach Plan

- Fact Sheet
- Advocacy Guidelines & Board Role

Board Adopts Ballot Resolution (1.13.20 w/deadline of 1.25.20)

Implement Communications & Community
Outreach Plan

- Material development
- Community mailings
- Community conversations
- Referendum Information Presentations
- Open House & School Tours
- Media plan



COMMUNITY FEEDBACK [Listening Session - Community Survey]

SURVEY REVIEW Questions to consider...



- 1. What are the priorities of our community?
- 2. What are the program drivers and facilities needs?
- 3. What are the "non-negotiables" or boundaries for decision making?
 - Is doing nothing at this time an option for the Board?
 - Is the Board in agreement with the <u>maximum amount</u> to be spent on a facilities projects at this time?
- 4. Are there projects that should be modified, added, or removed based on community priorities? or evidence of new information?
- 5. What is the recommended project scope?

COMMUNITY FEEDBACK Listening Sessions

Community Listening Sessions (2016-2018)

- Participation of broad community (parents, non-parents, business, higher ed., and residents)
- Community identified priority for CTE programming and facilities
- Board requested facility assessment, option exploration and cost estimates



Architectural Design/Construction Options Explored

- Options (Renovate/Addition or New Construction)
- Criteria for Evaluation
- Estimating Costs



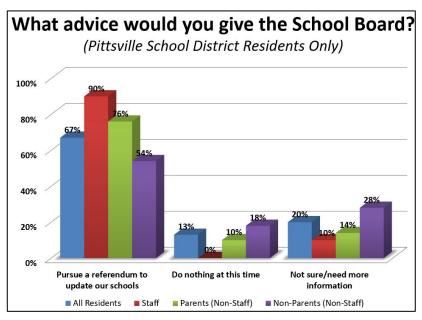
Cost & Benefit of New Construction

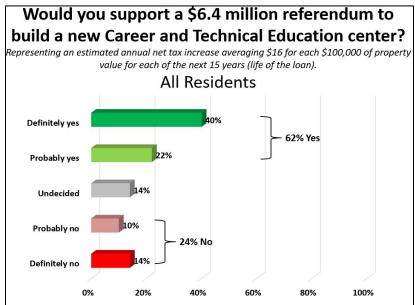
- Rationale from programmatic, design or construction perspectives
- Community feedback for new CTE

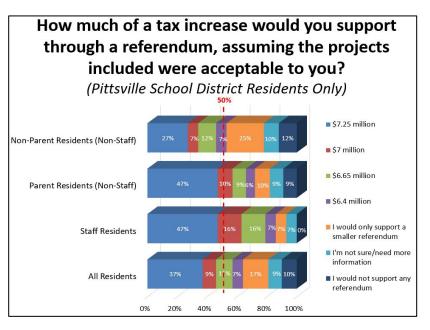
COMMUNITY FEEDBACK Survey

Community Survey Data (fall 2019)

- 23% participation (state average is 15-20%)
- 67% recommend the Board pursue a referendum
- 62% support a \$6.4 million referendum for new Career & Technical Education Center
- Majority support for tax increase of \$21 annually (\$1.75/month) per \$100,000 property value







COMMUNITY FEEDBACK Survey

How likely would you be to support a plan that provides funding to...

Very likely (3), Somewhat likely (2), Not likely (1)

Item	All Residents	Staff Residents	Parent Residents	Non-Parent Residents (Non-Staff)
replace the high school backup boiler? Estimated cost: \$25,000	2.65	2.83	2.63	2.61
replace the roof over the primary wing? Estimated cost: \$225,000	2.49	2.69	2.52	2.42
update primary wing classrooms? Estimated cost: \$80,000	2.31	2.44	2.41	2.19
add air conditioning/dehumidification systems in the 2000 section of the school? Estimated cost: \$180,000	2.25	2.46	2.44	2.04
add indoor/outdoor accessible restrooms? Estimated cost: \$250,000	2.12	2.41	2.26	1.92
repave the parking lots? Estimated cost: \$90,000	2.03	2.32	2.06	1.92

WORKSHOP [Defining Potential Project Scope]

PROJECT SCOPE Career & Technical Education Center

Why Invest in Career & Technical Education?

- Growing demand for students with interest/skills nationally and in region for construction, manufacturing, and agriculture careers
- Student interest is strong; community defined priority
- Current facility is aging and inadequate

Project Overview | \$6.4M

- New facility construction for CTE and maintenance building (new land required)
- 25,000 sq ft to incorporate programming and modern tools, technologies and equipment
- Expands offerings to meet student demand and growth in Technical Education and Agriculture
- Provides job-like learning environment for project-based and skilled trade experience
- Upgrades building security
- Offers community access for adult education, makerspace, etc.

PROJECT SCOPE Maintenance & Facility Improvement Projects

Projects & Estimated Cost:

•	Replace High School Backup Boiler:	\$ 25,000.00
	·	

- Replace Primary Wing Roof:\$ 225,000.00 (+)
 - \circ Structural integrity review \rightarrow repair options \rightarrow cost
- Update Primary Wing Classrooms:
 \$ 80,000.00
- Add Air Conditioning/Dehumidifaction to 2000 Wing:
 \$ 180,000.00
- Add Indoor/Outdoor ADA Restrooms:
 \$ 250,000.00
 - City/District collaboration
 - o First costs vs. long-term costs to maintain, supply, secure
- Repave Parking Lots: \$ 90,000.00

PROJECT COSTS Estimating 101

Cost Estimating

- Based on unique program needs and collaboration
- Based on historical costs of similar projects
- Based on projected costs for materials, labor and inflation

Design & Construction Budget

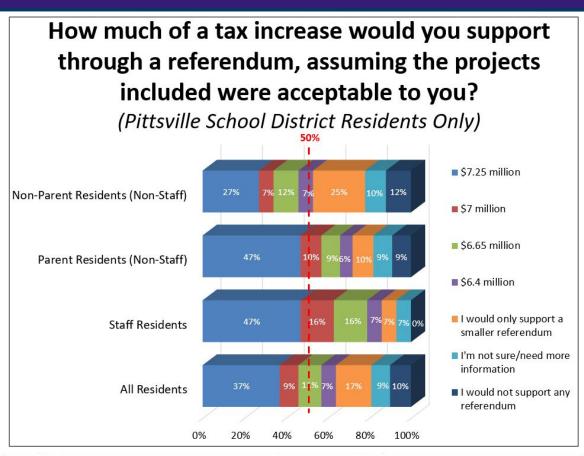
- Controlled by the ballot resolution and a "not to exceed" total project cost
- Detailed and confirmed at each stage of the post referendum design process:
 - Schematic Design (SD)
 - Design Documents (DD)
 - Construction Documents (CD)

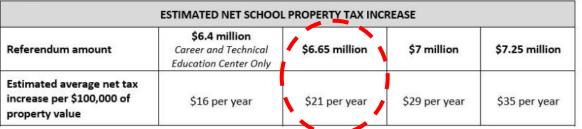
FINANCIAL OVERVIEW

PROJECT COST & TAX IMPACT Scenario based on community feedback...

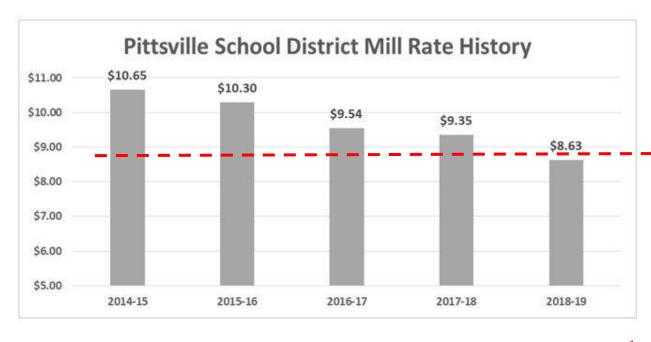
Project Estimated at \$6.65M (Scenario)

- Estimated tax increase = \$21.00 per \$100,000 of property value annually
- Estimated AVERAGED mill rate increase (over 2018-19) for debt service (principle + interest) = \$.21 per \$1,000 of property value
- Assumptions
 - 15 year borrowing
 - Interest rate range = 3.75%
 - Equalized valuation (growth) = 1%





MILL RATE HISTORY & COMPARISON Tax increase for potential \$6.65M project



Illustrates the averaged increase of \$.21 over 2018-19

Illustrates the averaged increase of \$.21 over 2018-19

\$11.50 \$11.00 \$10.50 \$10.00 \$9.50 \$9.00 \$8.63 \$8.66 \$8.72 \$8.50 \$7.00 \$7.50 \$7.00 \$5.50 \$5.50 \$5.50 \$5.50 \$5.50

NOTE: ALL FINANCIAL PROJECTIONS WILL BE UPDATED USING CURRENT 2019-20 MILL RATE & FINANCE ASSUMPTIONS FOLLOWING BOARD RECOMMENDATION FOR PROJECT SCOPE

BOND COUNSEL [Ballot Resolutions]



PITTSVILLE SCHOOL DISTRICT LONG-RANGE FACILITIES PLANNING TIMELINE

OCTOBER NOVEMBER DECEMBER JANUARY FEBRUARY MARCH APRIL

Communications & Community Outreach

Survey Results (10.14.19)

Board Workshop (10.24.19)

- Review Data
- Refine Scope
- Consider Preliminary
 Cost & Tax Impact
- Establish Key Milestones
- Discuss Preliminary Communications

Update Board (11.11.20)

- Data Requests
- Finalize Project Scope
 & Cost

Develop Communications & Community Outreach Plan

Contact Bond Counsel

Update Board (12.9.19)

Bond Counsel

- Confirm Schedule
- Ballot Resolution Language /

Finalize Communications & Community Outreach Plan

- Fact Sheet
- Advocacy Guidelines & Board Role

Board Adopts Ballot Resolution (1.13.20 w/deadline of 1.25.20)

Implement Communications & Community
Outreach Plan

- Material development
- Community mailings
- Community conversations
- Referendum Information Presentations
- Open House & School Tours
- Media plan



BOND COUNSEL Role and timetable

BOND COUNSEL

- Drafts legal ballot resolution language
- Establishes and guides the District and School Board with the Bond Referedum Schedule



Provides high level material review (Advocacy)



APRIL 7, 20201

BOND REFERENDUM TIMETABLE*

(Regularly Scheduled Election)

DATE	ACTIO

Resolutions

On or before January 25, 2020 (recommended at least 73 days prior to Referendum)

At least 70 days prior to the Referendum (on or before January 28, 2020)

Ballot language (i) delivered to person responsible for printing the ballots and (ii) provided to county clerk(s) as required by Section 8.37, Wisconsin Statutes. If District prepares ballots, must be provided to municipal clerks 25 days before election.

Board adopts Initial and Referendum

Within 10 days of Board Action

Notice to Electors published (Exhibit A to Referendum Resolution) and Notice to DPI

Fourth Tuesday before referendum (or closest date before of official newspaper publication)

Type A Election Notice published by District (Type E Election Notice to be published by Municipal Clerks) (Exhibit B to Referendum

Resolution)

By at least March 13, 2020 (25 days before the referendum)

Ballots printed and delivered to municipal clerks. Copy of ballot sent to bond counsel.

Closest date of official newspaper published before the referendum

Combined Type B and Type C Election Notices published by District (including the facsimile ballot) (Type D Election Notice to be published by Municipal Clerks) (Exhibit C

to Referendum Resolution)

April 7, 2020 Referendum held

No later than April 14, 2020 at 9:00 a.m.

Board of Canvassers meets

(7 days after referendum)

BALLOT RESOLUTION What does ballot language include?

EXAMPLE:

Shall the Wauwatosa School District, Milwaukee County, Wisconsin be authorized to issue pursuant to Chapter 67 of the Wisconsin Statutes, general obligation bonds in an amount not to exceed \$124,900,000 for the public purpose of paying the cost of a building and improvement program consisting of: construction of four elementary schools on existing sites and removal of all or part of existing buildings; District-wide renovation and site improvements including safety and security updates, capital improvements, HVAC systems upgrades, ADA compliance updates, classroom updates; and acquisition of related fixtures, furnishings and equipment; and remodeling the technical education classrooms and lab spaces at East and West High Schools?

BALLOT RESOLUTION What does ballot language include?

EXAMPLE:

COST - NOT TO EXCEED

Shall the Wauwatosa School District, Milwaukee County, Wisconsin be authorized to issue pursuant to Chapter 67 of the Wisconsin Statutes, general obligation bonds in an amount not to exceed \$124,900,000 for the public purpose of paying the cost of a building and improvement program consisting of: construction of four elementary schools on existing sites and removal of all or part of existing buildings; District-wide renovation and site improvements including safety and security updates, capital improvements, HVAC systems upgrades, ADA compliance updates, classroom updates; and acquisition of related fixtures, furnishings and equipment; and remodeling the technical education classrooms and lab spaces at East and West High Schools?

PURPOSE - IN GENERAL TERMS

NEXT STEPS

LONG-RANGE FACILITIES PLANNING Next steps

- Monthly Board Update | November 11, 2019
 - Refine/Finalize potential referendum project
 - Scope
 - Cost
 - Tax Impact
 - Discuss role of Bond Counsel and process if moving forward
- Core Planning Team | Weekly
 - Respond to Board request for data/information (e.g. roofing information)
 - Community Information & Outreach Plan in development
- Collaborative Community Action
 - Land requirements for potential new CTE (e.g. homeowner discussions)
 - City/District evaluation of potential ADA Restrooms (e.g. first costs, shared costs and long-term costs

COMMUNICATIONS & COMMUNITY OUTREACH PLANNING



PITTSVILLE SCHOOL DISTRICT LONG-RANGE FACILITIES PLANNING TIMELINE

OCTOBER NOVEMBER DECEMBER JANUARY FEBRUARY MARCH APRIL

Communications & Community Outreach

Survey Results (10.14.19)

Board Workshop (10.24.19)

- Review Data
- Refine Scope
- Consider Preliminary
 Cost & Tax Impact
- Establish Key Milestones
- Discuss Preliminary Communications

Update Board (11.11.20)

- Data Requests
- Finalize Project Scope
 & Cost

Develop Communications & Community Outreach Plan

Contact Bond Counsel

Update Board (12.9.19)

Bond Counsel

- Confirm Schedule
- Ballot Resolution Language

Finalize Communications & Community Outreach Plan

- Fact Sheet
- Advocacy Guidelines &
 Board Role

Board Adopts Ballot Resolution (1.13.20 w/deadline of 1.25.20)

Implement Communications & Community
Outreach Plan

- Material development
- Community mailings
- Community conversations
- Referendum Information Presentations
- Open House & School Tours
- Media plan




COMMUNICATIONS & COMMUNITY OUTREACH PLAN Preliminary planning

Referendum Communications & Outreach Plan

- Key components
- School & Community Events
 Calendar
- Example of referendum information materials

Schedule


- Board review & input (Oct 24)
- Finalization (Dec 9)
- Implementation of Plan
 (January April)




COMMUNICATIONS & COMMUNITY OUTREACH PLAN Informational materials

EXAMPLES

- Fact Sheet/Newsletter
- Postcard(s)
- Information Display Boards
- Website Info/Graphics
- School & Community Material





Transition the existing Haritage Elementary's
 Address prioritized capital maintenance proje

DUESTION #2: OPERATING EXPEN




WHAT IS INCLUDED IN THE PROPOSED CONSTRUCTION PROJECT?

- Located on 39-acre district-owned site on West Woodland Drive, west of County Road Q

- a dedicated K-4 elementary school (Heritage Elementary) and secure main entrance.

 » Plans of the Heritage Elementary School renovation are available online at www.waunakee.k12.wt.us/t



WHAT IS THE ESTIMATED IMPACT TO TAXPAYERS?

ESTIMATED MAXIMUM PROPERTY TAX INCREASE over the 2014/2015 rate (Phased Approach)	QUES \$44,1 (\$0:91 per \$1,000	TION 1 IDD,000 of Property Value*)	QUESTION 2 \$2,140,000 (\$0.95 per \$1,000 of Property Value*)	
	Per Year	Per Month	Per Year	Per Month
\$100,000 of property value	501	\$7.58	\$95	\$7.92
\$200,000 of property value	\$182	\$15.17	\$190	\$15.83
\$300,000 of property value	\$273	\$22.75	\$285	\$23.75

- To minimise the impact on taxpayers, the estimated maximum tax increase for Question #2 would be spread out over for (4) properly tax years. District residents would first note the increase on their December 2014 tax bill with the full impact of \$75 per \$1.000 of properly value in effect by the December 2017 fat bill.

Learn more at www.waunakee.k12.wi.us/referendum2014 or


- TOUR the schools


 Phasin Elementary October 8, 1045 AM 12:00 PM

 Heritage Elementary Intermediate, October 14, 1045 AM 12:00 PM

 or October 27, 100 215 PM

TCH your mail for a dedicated Referendum ne EMAIL questions to referendum2014@wgunakee.k12.wt.us









Over 4,000 students impacted TODAY with room to grow in the FUTUI

Together we are Managing Growth, One Step at a Time.



ADVOCACY GUIDELINES Summary

Advocacy Guidelines

- Funds
- Information Just the Facts
- Context

Roles - Recommendations

- Board
- Administration
- Staff

ADVOCACY GUIDELINES Summary for Public School Districts

PERMITTED ACTIVITIES	PROHIBITED ACTIVITIES
Using DISTRICT FUNDS (taxpayer money) for "reasonable expenditures" and for the purpose of "giving voters relevant facts to aid them in reaching an informed judgment when voting" on a referendum questions.	Expending public funds (taxpayer money) for the purpose of advocating a particular position on a referendum question.
Providing OBJECTIVE , FACTUAL INFORMATION verbally or in printed material on a proposed district referendum.	<u>Distributing information or materials that use "express advocacy</u> " and support a position to VOTE YES or VOTE NO in any form, on a district referendum.
Holding INFORMATIONAL MEETINGS and unbiased voter registration and absentee ballot drives.	Holding or hosting VOTE YES or VOTE NO meetings or rallies.
Providing STUDENTS WITH FACTUAL INFORMATION about the proposed referendum or voting as a civic responsibility/right.	<u>Promoting a VOTE YES or VOTE NO message to students</u> in an official class setting, school sponsored club, or district activity.
Using DISTRICT RESOURCES (paper, copiers, supplies) or data lists (phone, email, other) for informational purposes only.	Using <u>district resources</u> (paper, copiers, supplies) or data lists/resources (phone, email, other) <u>for VOTE YES or VOTE NO</u> efforts.
Using official DISTRICT COMMUNICATION CHANNELS to provide factual information.	Using official <u>district communication channels to raise awareness, recruit members, or fundraise</u> for a VOTE YES or VOTE NO political action committee (PAC) or referendum group.
EXPRESSING PERSONAL OPINION about the referendum if you are not serving in "official district capacity" at the time and you identify your statements as personal opinion (including Board Members, administrators and district employees who reside in the district).	Expressing your VOTE YES or VOTE NO opinions <u>as a representative of the district in an official capacity.</u>
SERVING ON AN INDEPENDENT POLITICAL ACTION COMMITTEE (PAC) or referendum group "off the clock" and off school grounds if you are a contractual employee.	Working on VOTE YES or VOTE NO efforts for an independent political action committee (PAC) or referendum group while on official school time if a contractual employee.

REFERENCE SLIDES

REFERENDA HISTORY Pittsville Public School District [1993 - Present]

PITTSVILLE PUBLIC SCHOOL DISTRICT Referenda history 1993 - present

The report below shows:

District = Pittsville (4368) Vote Date = 01/01/93 to 4/2/2019 Type of Referendums = All Referenda Outcome = All

District A ↓	Vote Date	Amount	<u>Type</u>	Yes	No	Result	Brief Description
Pittsville (4368)	11/04/2008	2008 \$175,000 2009 \$175,000 2010 \$175,000 Total: \$525,000	RR 2010	1,031	1,013	Passed	operation and maintenance expenses
Pittsville (4368)	04/06/1999	\$3,350,000	Issue Debt	918	548	Passed	gym; music rooms; locker rooms; offices
Pittsville (4368)	04/06/1999	\$1,600,000	Issue Debt	868	573	Passed	auditorium
Pittsville (4368)	05/01/1993	\$3,000,000	Issue Debt	210	630	Failed	

Recent legislation limits school districts to:

- Referenda opportunity limited to regularly scheduled elections
 - Even years = April/November
 - Odd years = November
- Maximum of two (2) questions of any combination or type in a calendar year

SURVEY REPORT [School Perceptions | October 14, 2019]

Community Survey Results

Pittsville School District

Fall 2019



SCHOOL PERCEPTIONS

Our mission is to help educational leaders gather, organize and use data to make strategic decisions.

- Founded in 2002 to provide independent and unbiased research
- Conducted over 10,000 surveys for school improvement
- Helped more than 600 districts navigate the strategic planning and referendum planning process

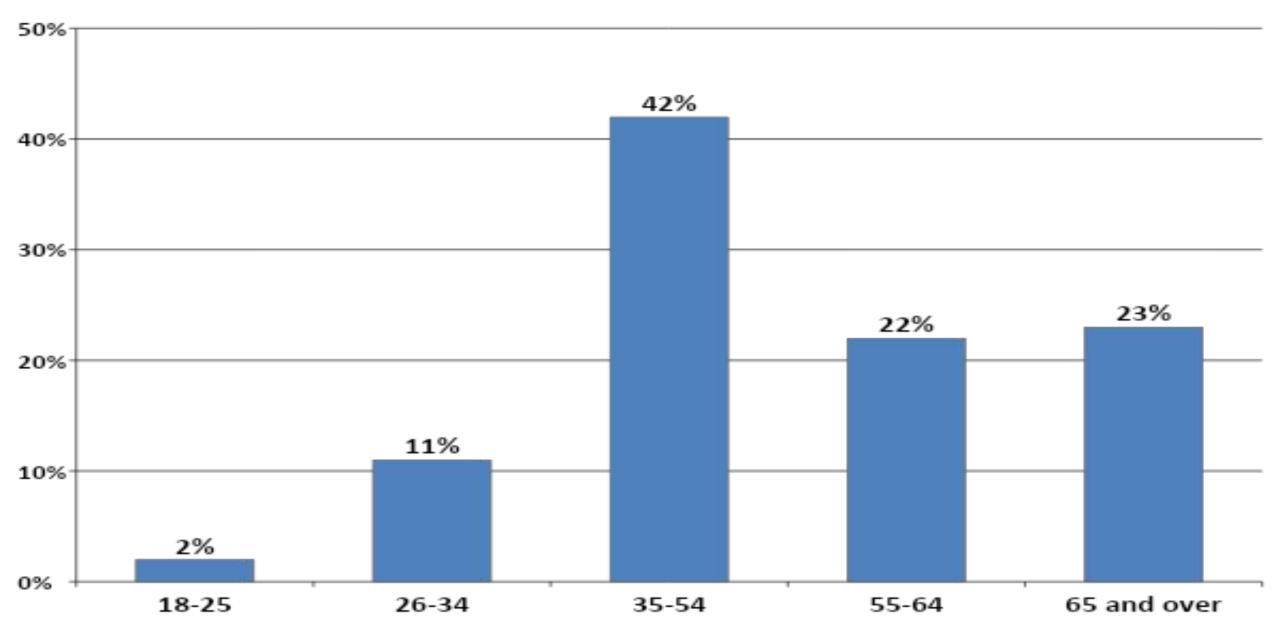


Survey Summary

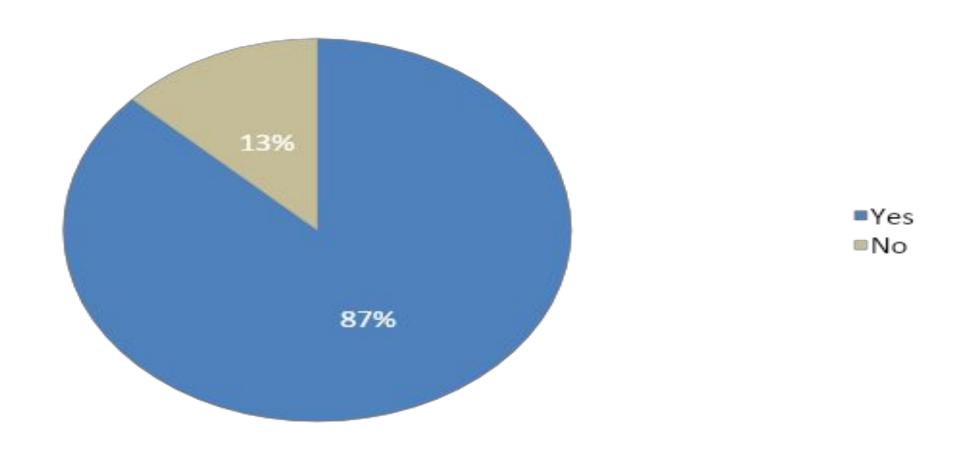
- The survey was conducted in September of 2019.
- Residents within the District were mailed a paper survey. Each survey included a unique survey access code for those who preferred to take the survey online.
- Total responses = 384 (148 paper)
- Participation rate = 23%
- Margin of error = 5.1%

Respondent Information

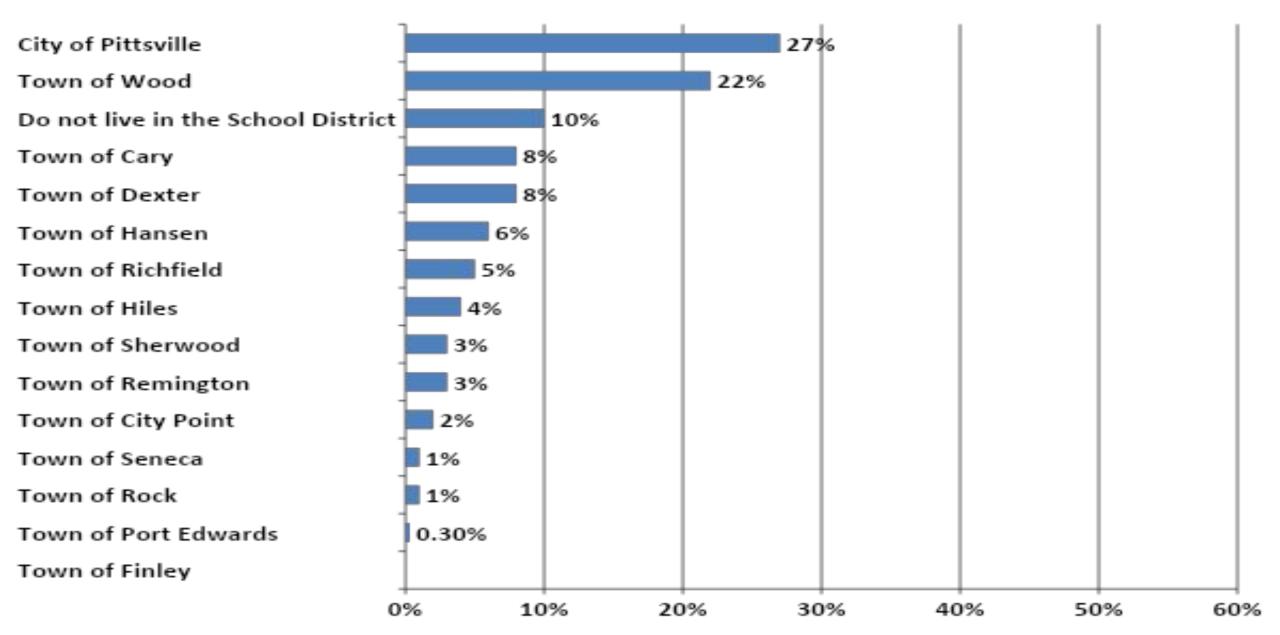
What is your age?



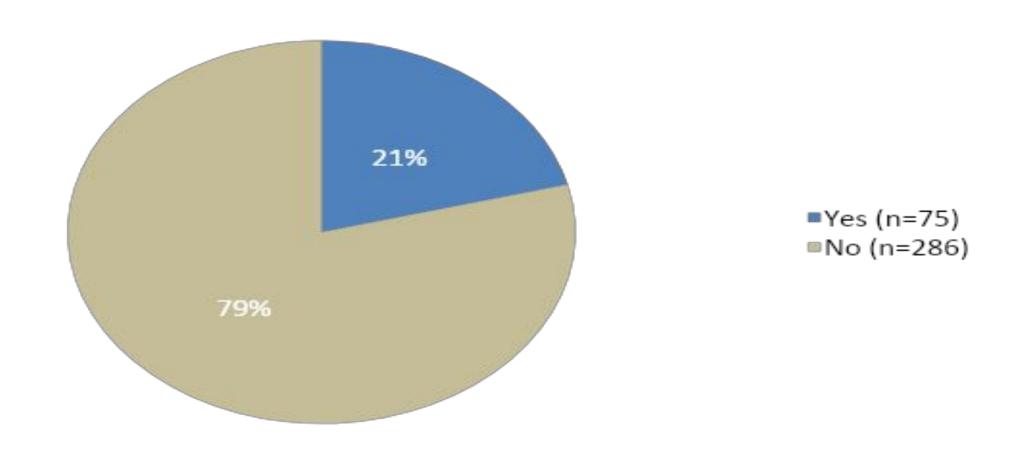
Do you live in the Pittsville School District?



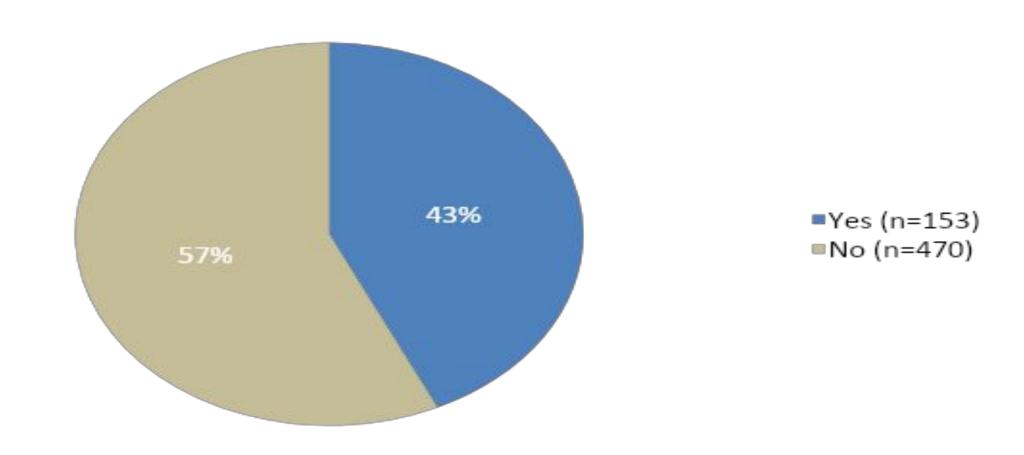
In which city or township do you reside?



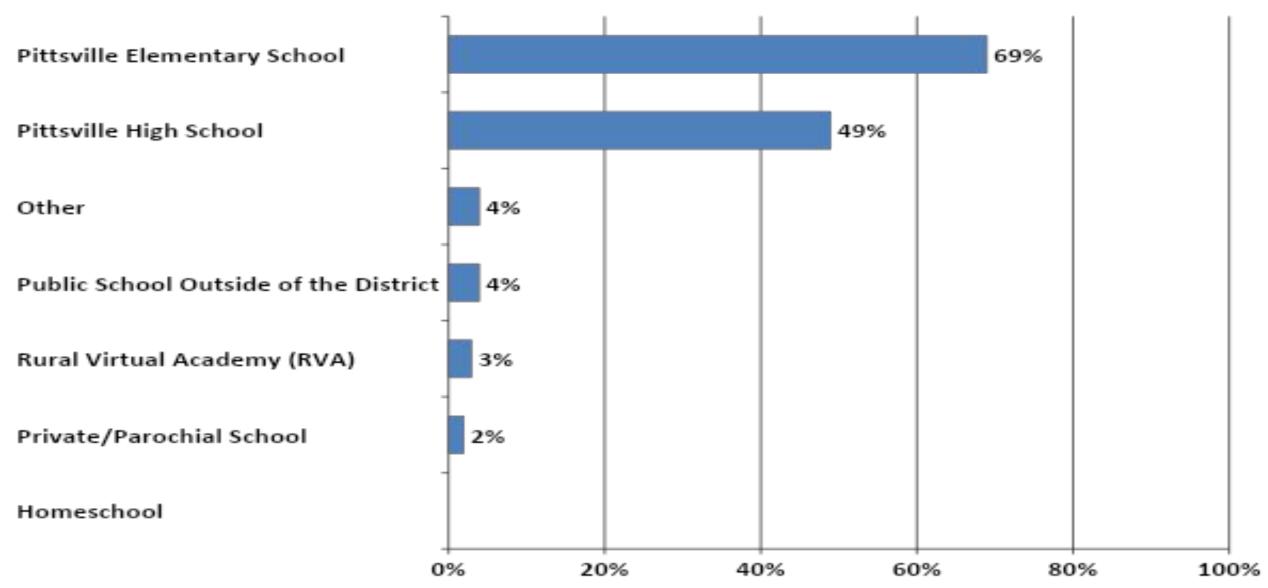
Are you an employee of the Pittsville School District?



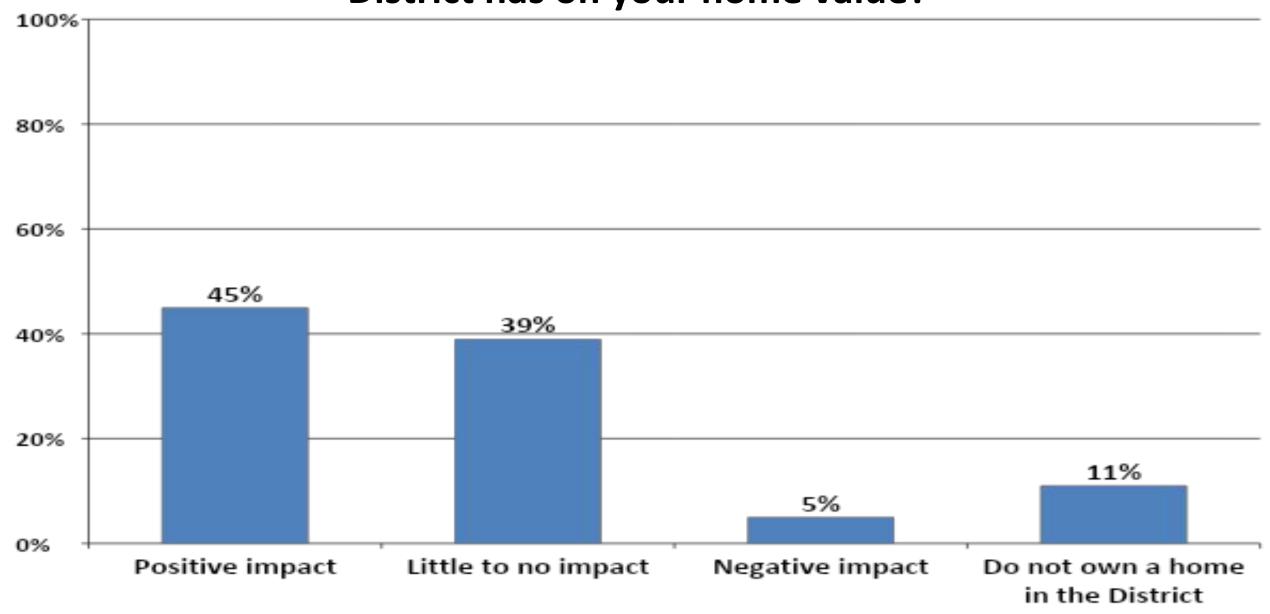
Do you have child(ren) attending school in the Pittsville School District?



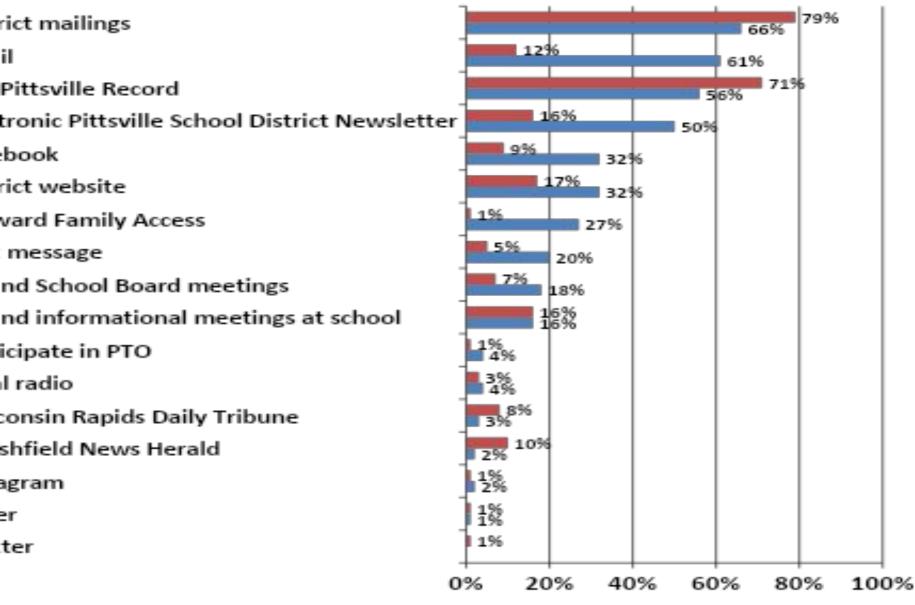
If you have school-aged children, what school(s) do they attend?



Overall, what impact do you feel the quality of the Pittsville School District has on your home value?



How would you <u>like</u> to receive school/District information?



Parents (Non-Staff) Non-Parents (Non-Staff)

District Feedback

Please tell us how well you believe we are doing in each of the following areas:

Tollowing area	as:		
Great (4), Good (3), Fair (2,), Poor (1)		
ltem	Staff	Parents (Non-Staff)	Non-Parents (Non-Staff)

3.66

3.56

3.39

3.10

3.03

3.25

3.14

3.10

2.63

2.57

3.24

3.01

2.83

2.69

2.52

Providing a safe learning environment

Maintaining school facilities

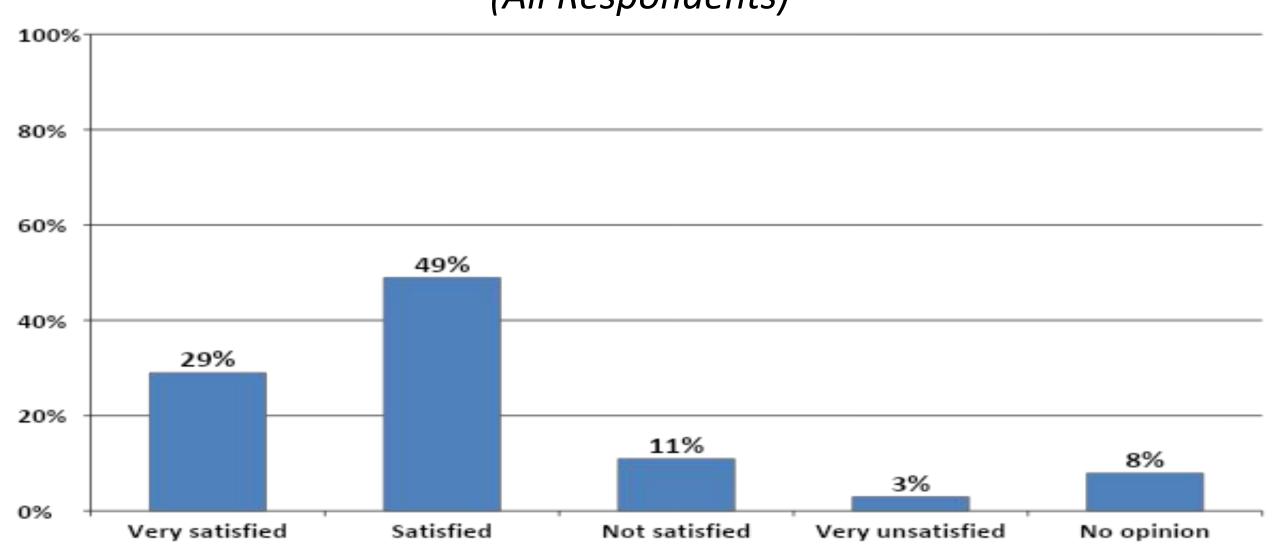
Keeping the public informed

Delivering a high-quality educational experience

Hiring and retaining high-quality faculty and staff

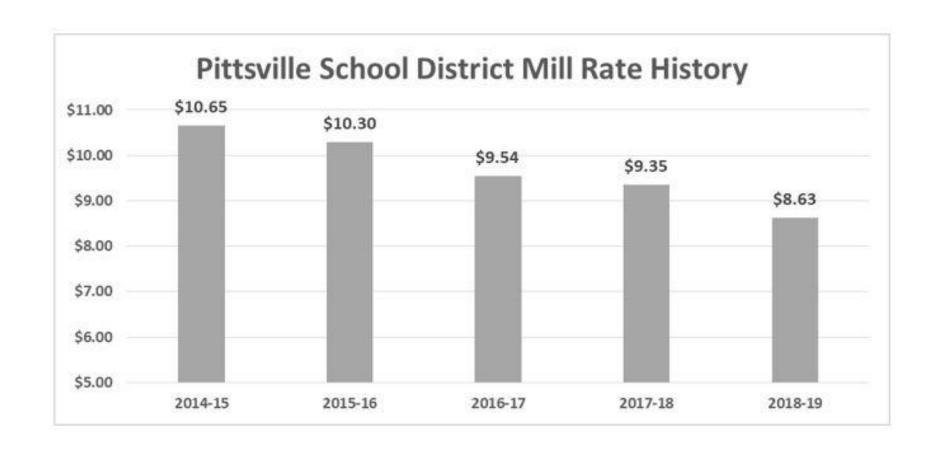
Overall, how satisfied are you with the Pittsville School District?

(All Respondents)

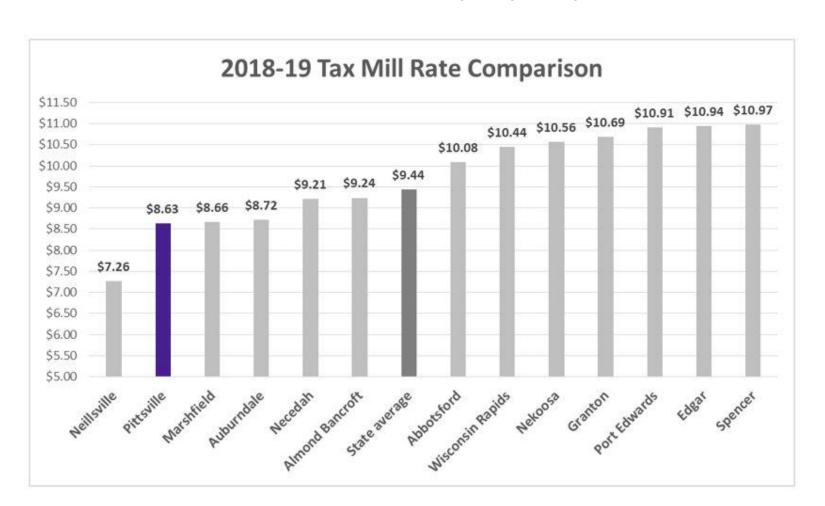


Financial Background

The Pittsville School District works hard to be good stewards of taxpayers' dollars. The District's tax mill rate, which is used to calculate property taxes, has dropped by \$2.02 over the last five years.



As a result, the District's tax mill rate continues to be one of the **lowest in the region and is \$0.81 below the state average**. Therefore, the owner of a \$100,000 home in the District pays \$81 less than the state average on the school portion of their property tax bill.



Financial Opportunity

Over the past two years, the District has levied funds to support and develop before- and after-school programming as well as full-day 6-week to school-age child care programs. Beginning in the fall of 2022, the full-day program should be self-sustaining. Because this levy will no longer be needed, the District will have the opportunity to invest in the facility projects while having minimal tax impact.

Facility Priorities

The School Board reviewed the condition of our schools and has identified the following priorities:

Improve Our Career and Technical Education and Agriculture Science Classrooms and Labs

The 50-year-old high school technical education building has served students well, but functionally has outlived its intended use and needs renovation or replacement. Educational programs are changing and, with a growing demand for agriculture science and trade-focused career training, our current spaces are over capacity. Our agriculture programs are currently taught in one classroom. It lacks small- and large-animal lab space and room for hands-on student experiences. The demand for qualified individuals in various agriculture science careers continues to increase, and the District's program has no space to grow to meet the job market needs. A new technology and agriculture science facility will provide up-to-date learning facilities for years to come.

Update Building Systems

While our school has been well maintained, the high school backup boiler has exceeded its useful life and is in need of replacement, a portion of the school lacks air conditioning, sections of the parking lot need to be resurfaced, and the primary wing roof is in need of replacement in the near future.

Address Deferred Maintenance Projects

Due to their age, the District has classrooms that are in need of updates to floors, lighting, paint, and cabinetry.

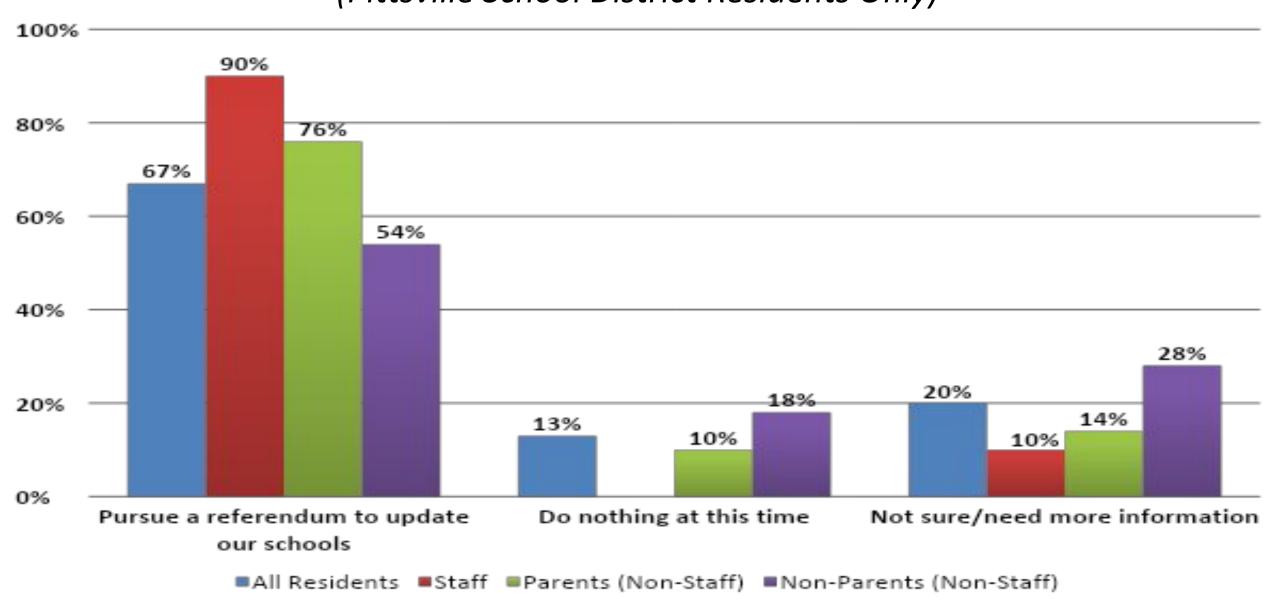
Add Indoor/Outdoor ADA Accessible Restrooms

There are no restrooms accessible from the baseball diamond and city park area for use by our physical education classes, district and youth athletics, as well as designated community events.

If the community chooses to address the above-mentioned needs, the primary way to obtain funding is through a referendum.

What advice would you give the School Board?

(Pittsville School District Residents Only)



Build a New Career and Technical Education Center

If the community supports pursuing a referendum, the District has identified the need to build a new Career and Technical Education Center as the highest priority.

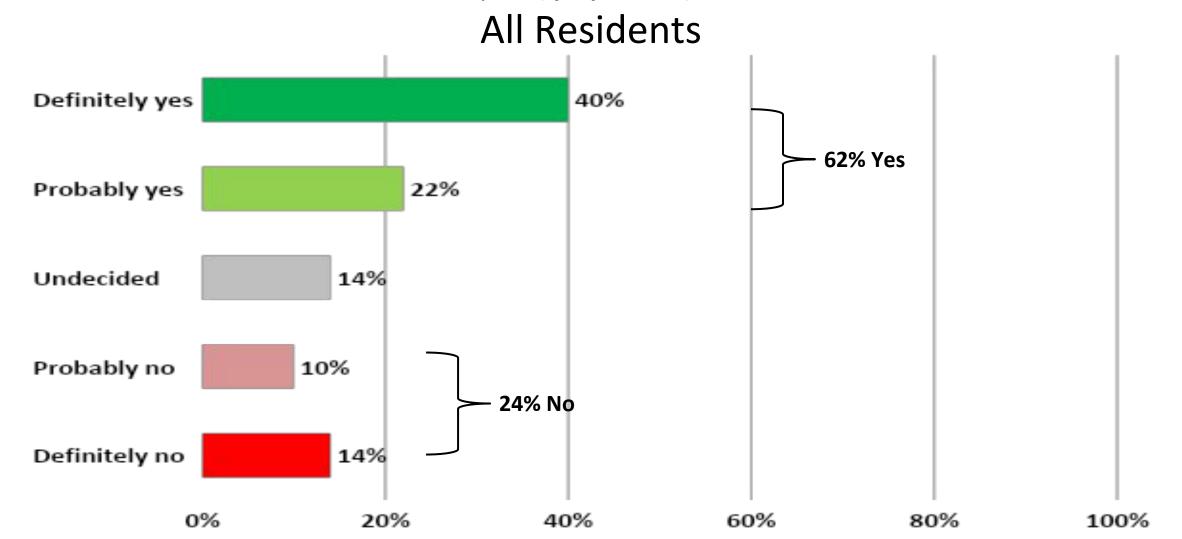
BUILD A NEW CAREER AND TECHNICAL EDUCATION CENTER

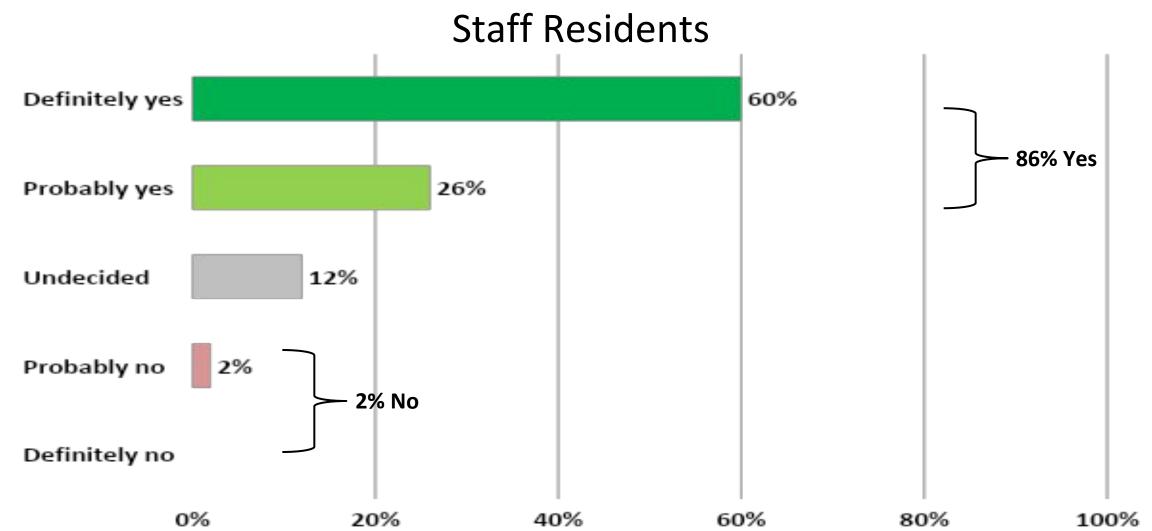
There is a growing demand for skilled employees in construction, manufacturing, and agriculture careers in our region. Our current Career and Technical Education (CTE) building is more than 50 years old and lacks the space, technology, and equipment required to meet students' needs. The space shortage limits the variety of courses we can offer and the number of students we can serve in a class.

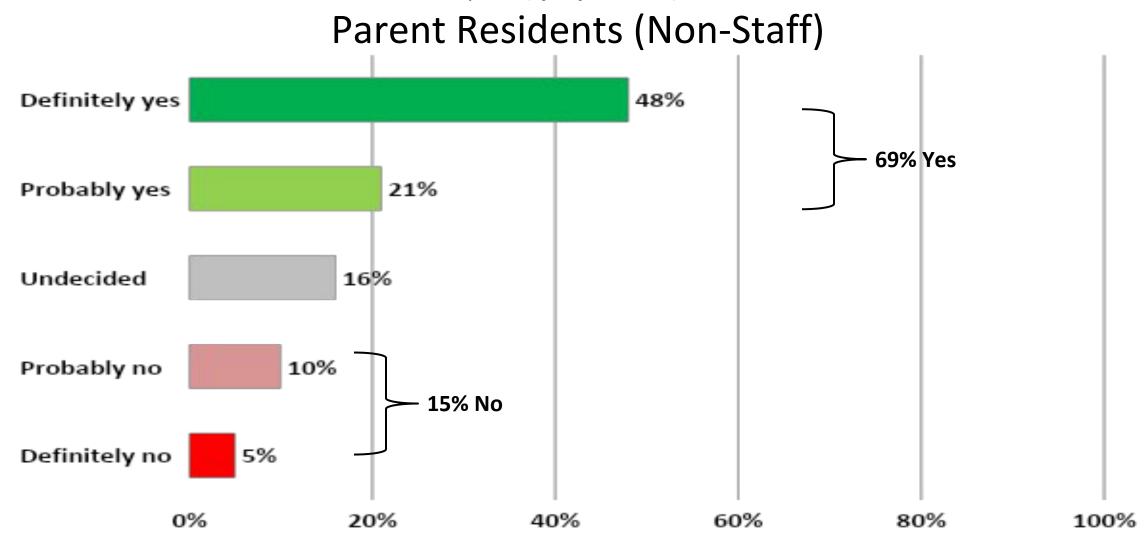
A new 25,000 sq. ft. Career and Technical Education Center would be built with classrooms and labs designed to:

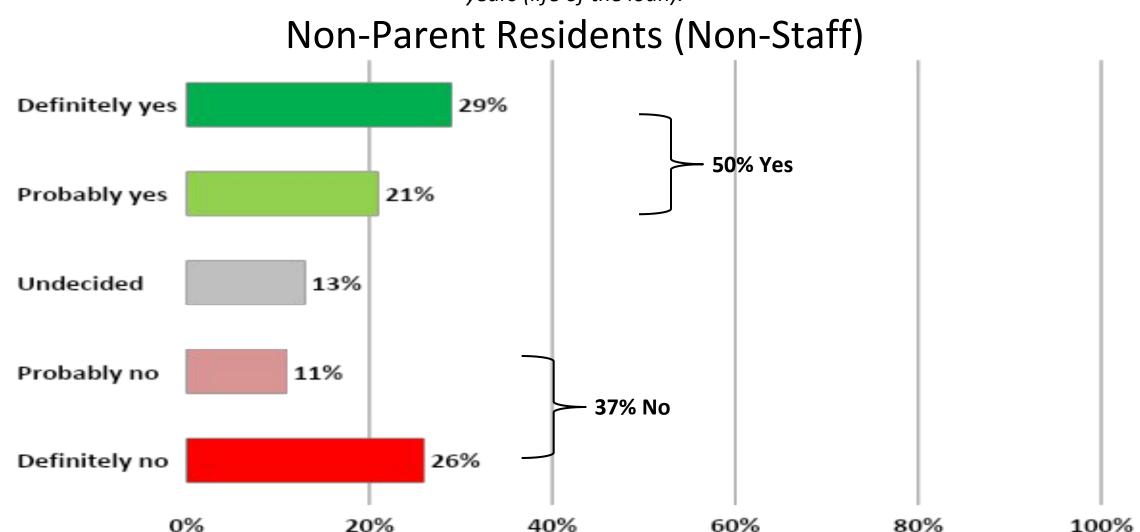
- Expand course offerings to meet student interest and workforce demands
- Incorporate the latest tools and equipment
- Provide more job-like, project-based, and skilled trade experiences for our students
- Improve student security
- Provide space for adult education courses outside of the school day

Estimated cost: \$6.4 million









Additional Projects

How likely would you be to support a plan that provides funding to...

Very likely (3), Somewh	Very likely (3), Somewhat likely (2), Not likely (1)				
Item	All Residents	Staff Residents	Parent Residents	Non-Parent Residents (Non-Staff)	
replace the high school backup boiler? Estimated cost: \$25,000	2.65	2.83	2.63	2.61	
replace the roof over the primary wing? Estimated cost: \$225,000	2.49	2.69	2.52	2.42	

add air conditioning/dehumidification systems in the 2000 section

Estimated cost: \$250,000

repave the parking lots?

Estimated cost: \$90,000

of the school? Estimated cost: \$180,000 add indoor/outdoor accessible restrooms?

Estimated cost: \$225,000 update primary wing classrooms? Estimated cost: \$80,000

2.25

2.12

2.03

2.31

2.44

2.46

2.41

2.32

2.26

2.19 2.04

2.44

2.41

2.06

1.92

1.92

Funding Support

The cost to address all of the projects identified in the survey is approximately \$7.25 million and includes:

Build new CTE Center	\$6.4 million
Replace High School Backup Boiler	\$ 25,000
Replace the Primary Wing Roof	\$225,000
Update Classrooms Primary Wing	\$ 80,000
Add Air Conditioning	\$180,000
Repave Parking Lots	\$ 90,000
Add Indoor/Outdoor Accessible Restrooms	\$250,000

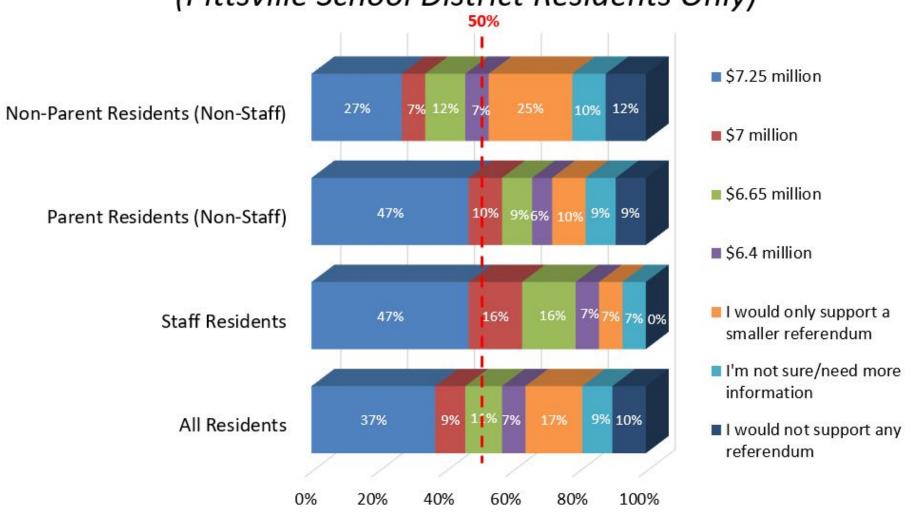
The School Board believes the District's current financial situation provides a good opportunity to consider addressing our facility needs. Interest rates remain historically low, and the retiring levy described on page 2 of this survey minimizes the tax impact of any future investment in our schools.

The following table calculates the average net tax increase for various referendum amounts, factoring in the retiring levy and debt. The District would like to know your level of support, should it consider a referendum.

ESTIMATED NET SCHOOL PROPERTY TAX INCREASE						
Referendum amount	\$6.4 million Career and Technical Education Center Only	\$6.65 million	\$7 million	\$7.25 million		
Estimated average net tax increase per \$100,000 of property value	\$16 per year	\$21 per year	\$29 per year	\$35 per year		

How much of a tax increase would you support through a referendum, assuming the projects included were acceptable to you?

(Pittsville School District Residents Only)





Parent Surveys - Staff Surveys - Student Surveys - Community Surveys - Referendum Planning www.schoolperceptions.com (262) 644-4300